


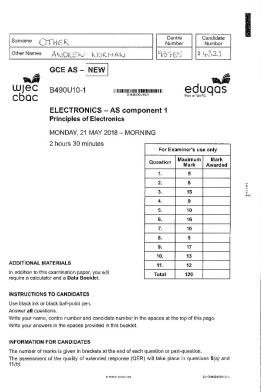


## Completing WJEC and WJEC Eduqas Answer books - Information for Candidates

WJEC and WJEC Eduqas examinations are completed by writing responses to questions within one of two booklets:

- 1. **An answer booklet** where responses to questions are written within a separate pink answer
- 2. **A question-answer booklet** where sections for writing responses to each question are provided within the question paper





1. Answer booklet

2. Question-answer booklet

## Information for candidates completing either booklet:

- Use black ink or black ball point pen only.
- Complete the information required on the front cover in BLOCK CAPITALS in the spaces
  provided. Provide your name(s) in which your entry has been made (do not use nicknames
  or 'known as' names). Missing or incorrect information can lead to difficulties in processing
  your results.

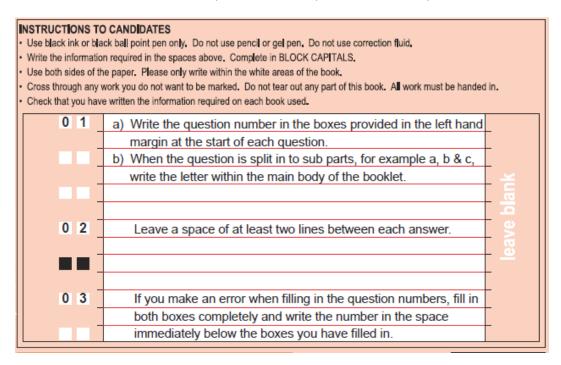
- Cross through any work that you do not want to be marked.
- Ensure that your writing is legible. You will not be penalised for poor handwriting, however an examiner cannot mark what they cannot read.
- Do **NOT**: use pencil, gel pen, pens of any other colour than black, or correction fluid
- Do **NOT**: Tear out any part of the booklet.

## Information for candidates when completing a question-answer booklet

- All responses must be written within the space provided.
- If you run out of space, there may be some additional writing space in the booklet labelled "Additional page, if required". If you use this, label the question number clearly in the left hand margin for each of your answers. If you need further space, request an additional answer book from an invigilator. You will be provided with a 4-page pink continuation booklet. Remember to complete the information required on the front of the booklet.

## Information for candidates when completing a separate answer book

- Write the question number in the boxes provided in the left hand margin at the start of each question.
- When the question is split into sub parts, for example a, b and c, write the letter within the main body of the booklet.
- Leave a space of at least two lines between each answer.
- If you make an error when filling in the question numbers, fill in both boxes completely and write the number in the space immediately below the boxes you have filled in.



• If you require additional writing space, request an additional answer book from an invigilator. You will be provided with a 4-page pink continuation booklet. Remember to complete the information required on the front of the booklet.